

Grades 6-12 School Climate Survey 2023





"School Climate Survey 2023 Panorama Social-Emotional Learning: Student Supports + Environment (Equity), Grades 6-12"



Summary

Topic Description	Results	Benchmark
Cultural Awareness and Action How often students learn about, discuss, and confront issues of race, ethnicity, and culture in school.	54%	20th - 39th percentile compared to others nationally
Diversity and Inclusion How diverse, integrated, and fair school is for students from different races, ethnicities, or cultures.	78%	60th - 79th percentile compared to others nationally
Engagement How attentive and invested students are in class.	26%	Oth - 19th percentile compared to others nationally
Rigorous Expectations How much students feel that their teachers hold them to high expectations around effort, understanding, persistence, and performance in class.	64%	Oth - 19th percentile compared to others nationally
School Climate Perceptions of the overall social and learning climate of the school.	52 %	Oth - 19th percentile compared to others nationally
School Safety Perceptions of student physical and psychological safety at school.	66%	60th - 79th percentile compared to others nationally
Sense of Belonging How much students feel that they are valued members of the school community.	44%	20th - 39th percentile compared to others nationally
Teacher-Student Relationships How strong the social connection is between teachers and students within and beyond the classroom.	62%	40th - 59th percentile compared to others nationally



"School Climate Survey 2023 Panorama Social-Emotional Learning: Student Supports + Environment (Equity), Grades 6-12"



Valuing of School

How much students feel that school is interesting, important, and useful.

49%









Oth - 19th percentile compared to others nationally

1,244 responses



"School Climate Survey 2023 Panorama Social-Emotional Learning: Student Supports + Environment (Equity), Grades 6–12"



Cultural Awareness and Action

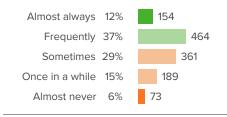
Your average

54%

1,244 responses

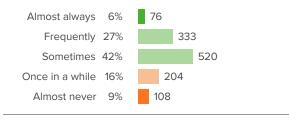
How did people respond?

Q.1: How often do teachers encourage you to learn about people from different races, ethnicities, or cultures?



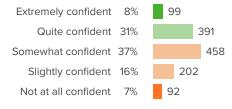
Favorable: 50%

Q.2: How often do you think about what someone of a different race, ethnicity, or culture experiences?



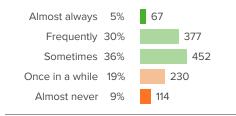
Favorable: 75%

Q.3: How confident are you that students at your school can have honest conversations with each other about race?



Favorable: 39%

Q.4: At your school, how often are you encouraged to think more deeply about race-related topics?



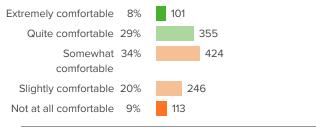
Favorable: 72%



"School Climate Survey 2023 Panorama Social-Emotional Learning: Student Supports + Environment (Equity), Grades 6-12"

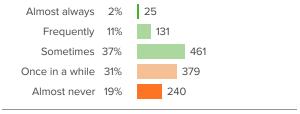


Q.5: How comfortable are you sharing your thoughts about race-related topics with other students at your school?



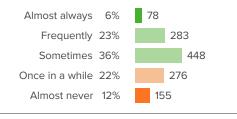
Favorable: 37%

Q.6: How often do students at your school have important conversations about race, even when they might be uncomfortable?



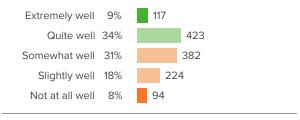
Favorable: 50%

Q.7: When there are major news events related to race, how often do adults at your school talk about them with students?



Favorable: 65%

Q.8: How well does your school help students speak out against racism?



Favorable: 44%



"School Climate Survey 2023 Panorama Social-Emotional Learning: Student Supports + Environment (Equity), Grades 6–12"



Diversity and Inclusion

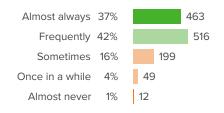
Your average

78%

1,244 responses

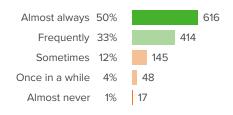
How did people respond?

Q.1: How often do you spend time at school with students from different races, ethnicities, or cultures?



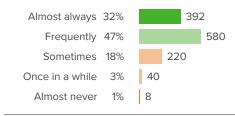
Favorable: 79%

Q.2: How often do you have classes with students from different racial, ethnic, or cultural backgrounds?



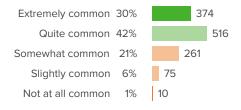
Favorable: 83%

Q.3: At your school, how often do students from different races, ethnicities, or cultures hang out with each other?



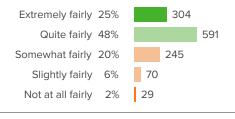
Favorable: 78%

Q.4: At your school, how common is it for students to have close friends from different racial, ethnic, or cultural backgrounds?



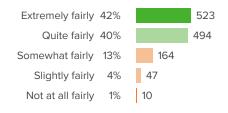
Favorable: 72%

Q.5: How fairly do students at your school treat people from different races, ethnicities, or cultures?



Favorable: 72%

Q.6: How fairly do adults at your school treat people from different races, ethnicities, or cultures?



Favorable: 82%



"School Climate Survey 2023 Panorama Social-Emotional Learning: Student Supports + Environment (Equity), Grades 6–12"



Engagement

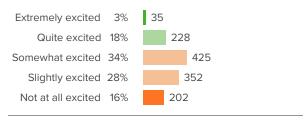
Your average

26%

1,244 responses

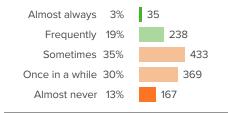
How did people respond?

Q.1: How excited are you about going to your classes?



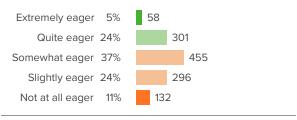
Favorable: 21%

Q.2: How often do you get so focused on activities in your classes that you lose track of time?



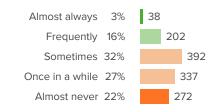
Favorable: 22%

Q.3: In your classes, how eager are you to participate?



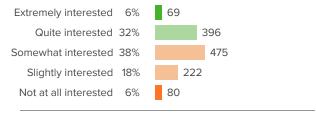
Favorable: 29%

Q.4: When you are not in school, how often do you talk about ideas from your classes?



Favorable: 19%

Q.5: Overall, how interested are you in your classes?



Favorable: 37%



"School Climate Survey 2023 Panorama Social-Emotional Learning: Student Supports + Environment (Equity), Grades 6–12"



Rigorous Expectations

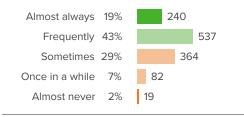
Your average

64%

1,244 responses

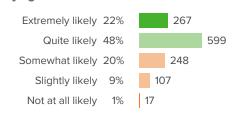
How did people respond?

Q.1: How often do your teachers make you explain your answers?



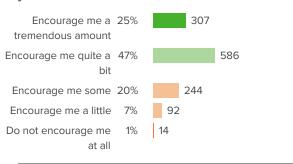
Favorable: 63%

Q.2: When you feel like giving up on a difficult task, how likely is it that your teachers will make you keep trying?



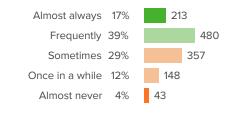
Favorable: 70%

Q.3: How much do your teachers encourage you to do your best?



Favorable: 72%

Q.4: How often do your teachers take time to make sure you understand the material?



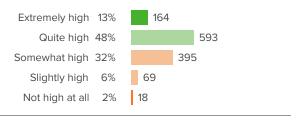
Favorable: 56%



"School Climate Survey 2023 Panorama Social-Emotional Learning: Student Supports + Environment (Equity), Grades 6-12"



Q.5: Overall, how high are your teachers' expectations of you?



Favorable: 61%



"School Climate Survey 2023 Panorama Social-Emotional Learning: Student Supports + Environment (Equity), Grades 6–12"



School Climate

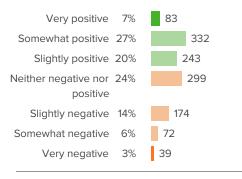
Your average

52%

1,244 responses

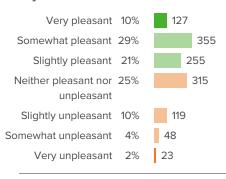
How did people respond?

Q.1: How positive or negative is the energy of the school?



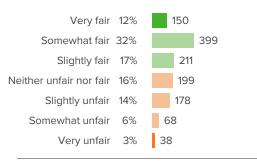
Favorable: **53%**

Q.2: How pleasant or unpleasant is the physical space at your school?



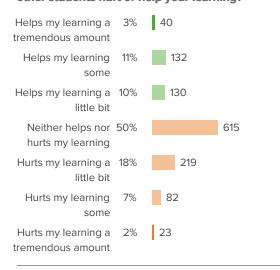
Favorable: 59%

Q.3: How fair or unfair are the rules for the students at this school?



Favorable: 61%

Q.4: At your school, how much does the behavior of other students hurt or help your learning?



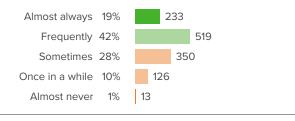
Favorable: 24%



"School Climate Survey 2023 Panorama Social-Emotional Learning: Student Supports + Environment (Equity), Grades 6-12"



Q.5: How often do your teachers seem excited to be teaching your classes?



Favorable: 61%



"School Climate Survey 2023 Panorama Social-Emotional Learning: Student Supports + Environment (Equity), Grades 6-12"



School Safety

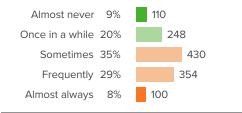
Your average

66%

1,244 responses

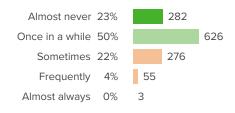
How did people respond?

Q.1: How often are people disrespectful to others at your school?



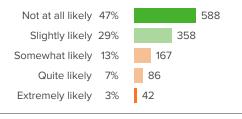
Favorable: 29%

Q.2: How often do students get into physical fights at your school?



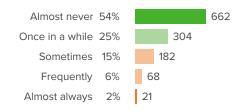
Favorable: 73%

Q.3: How likely is it that someone from your school will bully you online?



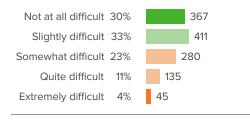
Favorable: 76%

Q.4: How often do you worry about violence at your school?



Favorable: 78%

Q.5: If a student is bullied in school, how difficult is it for him/her to get help from an adult?



Favorable: **63%**

Q.6: At your school, how unfairly do the adults treat the students?



Favorable: 76%



"School Climate Survey 2023 Panorama Social-Emotional Learning: Student Supports + Environment (Equity), Grades 6–12"



Sense of Belonging

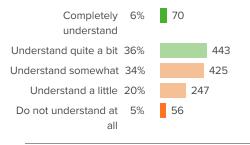
Your average

44%

1,244 responses

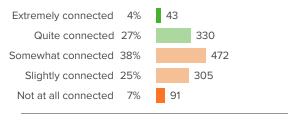
How did people respond?

Q.1: How well do people at your school understand you as a person?



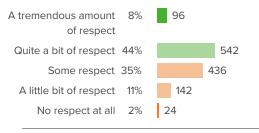
Favorable: 41%

Q.2: How connected do you feel to the adults at your school?



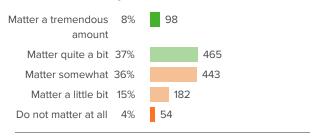
Favorable: 30%

Q.3: How much respect do students in your school show you?



Favorable: 51%

Q.4: How much do you matter to others at this school?



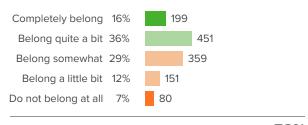
Favorable: 45%



"School Climate Survey 2023 Panorama Social-Emotional Learning: Student Supports + Environment (Equity), Grades 6-12"



Q.5: Overall, how much do you feel like you belong at your school?



Favorable: **52%**



"School Climate Survey 2023 Panorama Social-Emotional Learning: Student Supports + Environment (Equity), Grades 6–12"




Teacher-Student Relationships

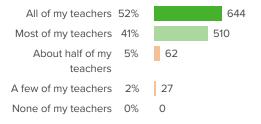
Your average

62%

1,244 responses

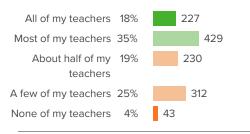
How did people respond?





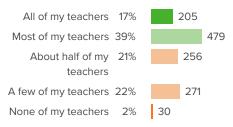
Favorable: 93%

Q.2: If you walked into class upset, how many of your teachers would be concerned?



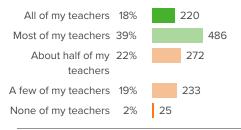
Favorable: **53%**

Q.3: If you came back to visit class three years from now, how many of your teachers would be excited to see you?



Favorable: 55%

Q.4: When your teachers ask how you are doing, how many of them are really interested in your answer?



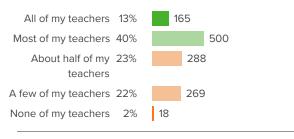
Favorable: 57%



"School Climate Survey 2023 Panorama Social-Emotional Learning: Student Supports + Environment (Equity), Grades 6-12"



Q.5: How many of your teachers would you be excited to have again in the future?



Favorable: **54%**



"School Climate Survey 2023 Panorama Social-Emotional Learning: Student Supports + Environment (Equity), Grades 6–12"



Valuing of School

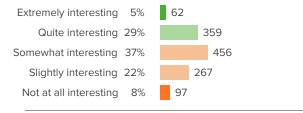
Your average

49%

1,244 responses

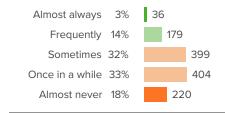
How did people respond?

Q.1: How interesting do you find the things you learn in your classes?



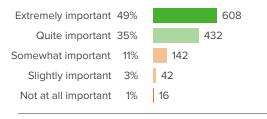
Favorable: 34%

Q.2: How often do you use ideas from school in your daily life?



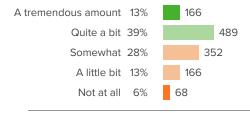
Favorable: 17%

Q.3: How important is it to you to do well in your classes?



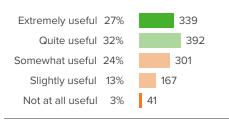
Favorable: **84%**

Q.4: How much do you see yourself as someone who appreciates school?



Favorable: 53%

Q.5: How useful do you think school will be to you in the future?



Favorable: **59%**