

Grades 3-5 School Climate Survey 2023





"School Climate Survey 2023 Panorama Social-Emotional Learning: Student Supports + Environment (Equity), Grades 3-5"



Summary

Topic Description	Results	Benchmark
Engagement How attentive and invested students are in class.	52 %	40th - 59th percentile compared to others nationally
Rigorous Expectations How much students feel that their teachers hold them to high expectations around effort, understanding, persistence, and performance in class.	77%	60th - 79th percentile compared to others nationally
School Climate Perceptions of the overall social and learning climate of the school.	57 %	20th - 39th percentile compared to others nationally
School Safety Perceptions of student physical and psychological safety at school.	70%	80th - 99th percentile compared to others nationally
Sense of Belonging How much students feel that they are valued members of the school community.	64%	60th - 79th percentile compared to others nationally
Teacher-Student Relationships How strong the social connection is between teachers and students within and beyond the classroom.	71%	60th - 79th percentile compared to others nationally
Valuing of School How much students feel that school is interesting, important, and useful.	64%	40th - 59th percentile compared to others nationally

483 responses



"School Climate Survey 2023 Panorama Social-Emotional Learning: Student Supports + Environment (Equity), Grades 3–5"



Engagement

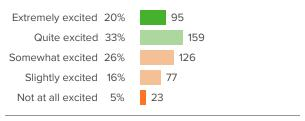
Your average

52%

483 responses

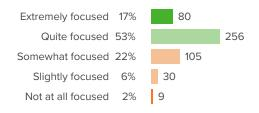
How did people respond?

Q.1: How excited are you about going to this class?



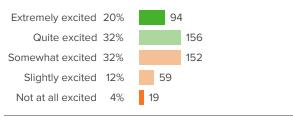
Favorable: 53%

Q.2: How focused are you on the activities in this class?



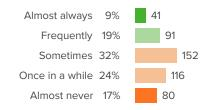
Favorable: 70%

Q.3: In this class, how excited are you to participate?



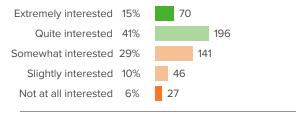
Favorable: **52%**

Q.4: When you are not in school, how often do you talk about ideas from this class?



Favorable: 28%

Q.5: How interested are you in this class?



Favorable: **55%**



"School Climate Survey 2023 Panorama Social-Emotional Learning: Student Supports + Environment (Equity), Grades 3–5"



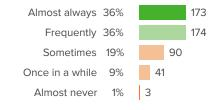
Rigorous Expectations

Your average

483 responses

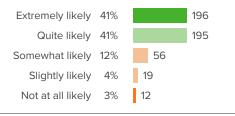
How did people respond?

Q.1: How often does your teacher make you explain your answers?



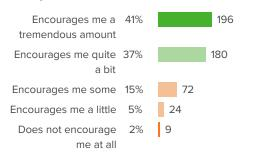
Favorable: 72%

Q.2: When you feel like giving up, how likely is it that your teacher will make you keep trying?



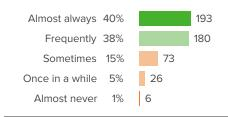
Favorable: 82%

Q.3: How much does your teacher encourage you to do your best?



Favorable: **78%**

Q.4: How often does your teacher take time to make sure you understand the material?



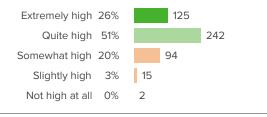
Favorable: 78%



"School Climate Survey 2023 Panorama Social-Emotional Learning: Student Supports + Environment (Equity), Grades 3–5"



Q.5: Overall, how high are your teacher's expectations of you?



Favorable: 77%



"School Climate Survey 2023 Panorama Social-Emotional Learning: Student Supports + Environment (Equity), Grades 3–5"



School Climate

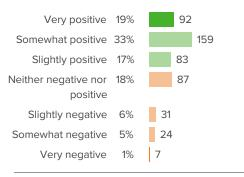
Your average

57%

483 responses

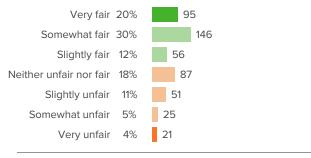
How did people respond?

Q.1: How positive or negative is the energy of the school?



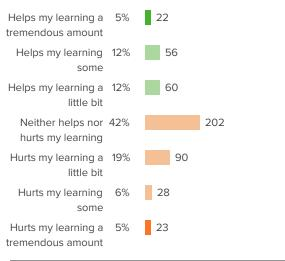
Favorable: 69%

Q.2: How fair or unfair are the rules for the students at this school?



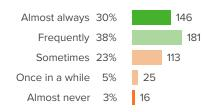
Favorable: 62%

Q.3: At your school, how much does the behavior of other students hurt or help your learning?



Favorable: 29%

Q.4: How often do your teachers seem excited to be teaching your classes?



Favorable: 68%



"School Climate Survey 2023 Panorama Social-Emotional Learning: Student Supports + Environment (Equity), Grades 3–5"



School Safety

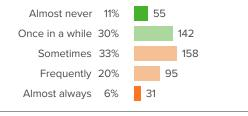
Your average

70%

483 responses

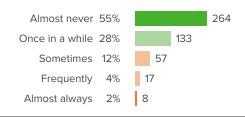
How did people respond?

Q.1: How often are people disrespectful to others at your school?



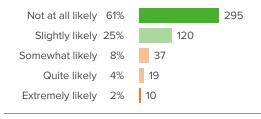
Favorable: 41%

Q.2: How often do students get into physical fights at your school?



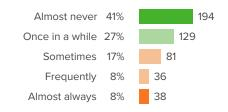
Favorable: 83%

Q.3: How likely is it that someone from your school will bully you online?



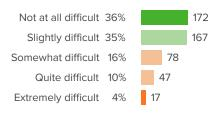
Favorable: 86%

Q.4: How often do you worry about violence at your school?



Favorable: 68%

Q.5: If a student is bullied in school, how difficult is it for him/her to get help from an adult?



Favorable: 70%



"School Climate Survey 2023 Panorama Social-Emotional Learning: Student Supports + Environment (Equity), Grades 3–5"



Sense of Belonging

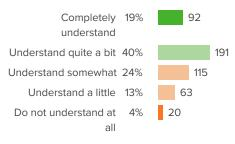
Your average

64%

483 responses

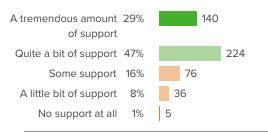
How did people respond?

Q.1: How well do people at your school understand you as a person?



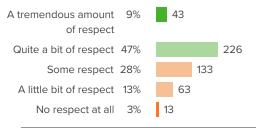
Favorable: 59%

Q.2: How much support do the adults at your school give you?



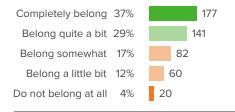
Favorable: 76%

Q.3: How much respect do students at your school show you?



Favorable: 56%

Q.4: Overall, how much do you feel like you belong at your school?



Favorable: 66%



"School Climate Survey 2023 Panorama Social-Emotional Learning: Student Supports + Environment (Equity), Grades 3–5"



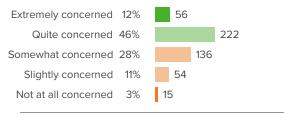
Teacher-Student Relationships

Your average

483 responses

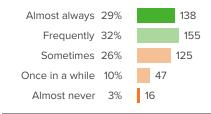
How did people respond?

Q.1: If you walked into class upset, how concerned would your teacher be?



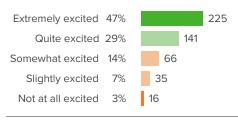
Favorable: 58%

Q.2: When your teacher asks, "How are you?", how often do you feel that your teacher really wants to know your answer?



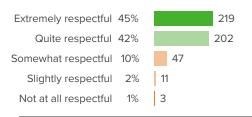
Favorable: 61%

Q.3: How excited would you be to have your teacher again?



Favorable: 76%

Q.4: How respectful is your teacher towards you?



Favorable: 87%



"School Climate Survey 2023 Panorama Social-Emotional Learning: Student Supports + Environment (Equity), Grades 3–5"



Valuing of School

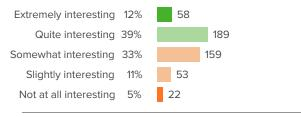
Your average

64%

483 responses

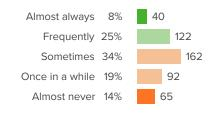
How did people respond?

Q.1: How interesting do you find the things you learn in school?



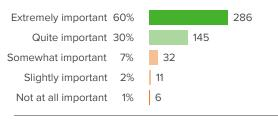
Favorable: 51%

Q.2: How often do you use ideas from school in your daily life?



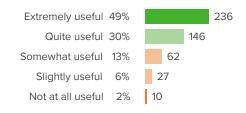
Favorable: 34%

Q.3: How important is it to you to do well in school?



Favorable: 90%

Q.4: How useful do you think school will be to you in the future?



Favorable: 79%